

# Piezocon Gas Concentration Sensor and Delivery Control System




The Industry Standard for Reproducible Vapor Delivery Control

- Provides improved process reproducibility and increased yield by tightly controlling the delivery of process gases and precursor chemical vapors
- Lowers cost-of-operation by allowing more efficient use of precursor chemicals, extending the use of precursor sources and reducing waste
- Easier tool-to-tool matching with quantitative information directly meaningful to both equipment and process engineers
- Comprehensive diagnostic capabilities enable higher tool productivity
- Available options cover a broad range of operating pressures, temperatures and flow rates
- IECEx, ATEX and CE certifications





- Built using Veeco's industry-leading and production-proven Piezocon technology
- Optimized for use in high-volume manufacturing (HVM) applications where operating temperature is less than 100 Deg C and operating pressure is greater than 250 Torr
- Ideal for high-volume CVD and MOCVD applications
- Operates in either monitor or control mode, providing real-time feedback and control of gas or vapor concentration and flux delivery



Specifications	Standard Sensor			
Range of Concentration (Binary Mixture Only)	0 - 100%			
Maximum Operating Pressure	8,000 Torr			
Minimum Operating Pressure	250 Torr			
Range of Flow Rates	0 - 3 LPM; 1 - 15 LPM; 10 - 50 LPM; 20 - 100 LPM			
Temperature Range (Sensor)	0 - 60 Deg C; 60 - 100 Deg C			
Temperature Range (Controller)	0 - 40 Deg C			
Pressure Connections	Male VCR: 1/4", 1/2"			
Leakage to Atmosphere	< 1x10 -9 atm cc/sec He			
VCR Face-to-Face Dimension	124mm (4.88")			
Weight (Sensor)	1.3 Kg (2.866 lbs)			
Weight (Controller)	1-Channel Controller: 1.0 Kg (2.204 lbs) 4-Channel Controller: 2.8 KG (6.172 lbs)			
Sensor Wetted Materials	316L Stainless Steel; Kapton; Inconel			
Complete User Interface Software (Controller)	Monitor Status & Error Codes, Concentration, MFC Flow, Temperature			
Communications Interface Options (Controller)	None; Devicenet; Profibus; RS-232; Modbus/TCP; Modbus/RTU; FabComms; Devicenet Master			
Power Supply Options (Controller)	100 - 240 VAC, 50 - 60 Hz, 30 VA (internal); 24VDC External (3-wire interface provided for user to connect to their own external 24VDC por 5VDC External (Veeco provides external 5VDC power supply)			

### Typical Measurements for Standard Sensors

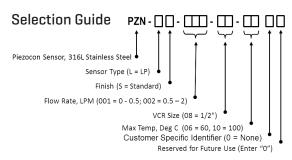
Precursor Chemical	Typical Process	Concentration % Qp/Qtotal *	Accuracy % Qp/Qtotal *	Repeatability % Qp/Qtotal *	Matching %
Diborane, B <sub>2</sub> H <sub>6</sub>	EPI	1	0.0285	0.0038	0.0228
Germane, GeH <sub>4</sub>	EPI	1	0.0111	0.0015	0.0090
Phosphine PH <sub>3</sub>	EPI	1	0.0239	0.0032	0.0192
Trichlorosilane, TCS	EPI	1	0.0066	0.0009	0.0054

Example precursors in H2 carrier gas, 1,000 Torr,

## Low Pressure (LP) Piezocon Gas Concentration Sensor

Chaoifications

- Built using Veeco's industry-leading and production-proven Piezocon technology
- Optimized for use in high-volume manufacturing (HVM) applications where operating temperature is less than 100 Deg C and operating pressure between 50 and 250 Torr
- Ideal for applications requiring low pressure and higher temperature, such as CVD and ALD
- Operates in either monitor or control mode, providing real-time feedback and control of gas or vapor concentration and flux delivery



Specifications	Low Pressure Sensor			
Range of Concentration (Binary Mixture Only)	0 - 100%			
Maximum Operating Pressure	250 Torr			
Minimum Operating Pressure	50 Torr			
Range of Flow Rates	0 - 0.5 LPM; 0.5 - 2 LPM			
Temperature Range (Sensor)	0 - 60 Deg C; 60 - 100 Deg C			
Temperature Range (Controller)	0 - 40 Deg C			
Pressure Connections	Male VCR: 1/2"			
Leakage to Atmosphere	< 1x10 -9 atm cc/sec He			
VCR Face-to-Face Dimension	124mm (4.88")			
Weight (Sensor)	1.3 Kg (2.866 lbs)			
Weight (Controller)	1-Channel Controller: 1.0 Kg (2.204 lbs) 4-Channel Controller: 2.8 KG (6.172 lbs)			
Sensor Wetted Materials	316L Stainless Steel; Kapton; Viton			
Complete User Interface Software (Controller)	Monitor Status & Error Codes, Concentration, MFC Flow, Temperature			
Communications Interface Options (Controller)	None; Devicenet; Profibus; RS-232; Modbus/TCP; Modbus/RTU; FabComms; Devicenet Master			
Power Supply Options (Controller)	100 - 240 VAC, 50 - 60 Hz, 30 VA (internal); 24VDC External (3-wire interface provided for user to connect to their own external 24VDC poi 5VDC External (Veeco provides external 5VDC power supply)			

#### Typical Measurements for Low-Pressure Sensors

Precursor Chemical	Typical Process	Concentration % Qp/Qtotal *	Accuracy % Qp/Qtotal *	Repeatability % Qp/Qtotal *	Matching %
Pentakis-dimethylamno- tantalum, PDMAT(@ 80C, 50 torr)	ALD	0.8	0.0106	0.0014	0.0840
Tungsten Hexacarbonyl, W(CO) <sub>6</sub> (@80C, 50 torr)	ALD	5.02	0.0194	0.0026	0.0156
Titanium Tetrachloride, TiCl <sub>4</sub> (@20C, 100 torr)	ALD	9.6	0.0352	0.0046	0.0276
Trimethyl Phosphite, TMPi (@ 20C, 100 torr)	ALD	20.7	0.0602	0.0080	0.0048
Example precursors in Ar carrier gas * Qp = Precursor Volumetric Flow, Qtotal = Total Volumetric Flo				l Volumetric Flow	

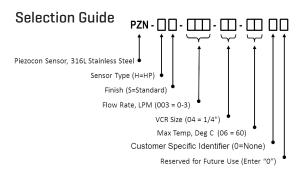
Example precursors in Ar carrier gas

<sup>\*</sup> Qp = Precursor Volumetric Flow, Qtotal = Total Volumetric Flow





- Built using Veeco's industry-leading and productionproven Piezocon technology
- Optimized for use in high-volume manufacturing (HVM) applications where operating temperature is less than 60 Deg C and operating pressure is greater than 500 Torr
- Ideal for applications demanding high precision and low concentration
- Operates in either monitor or control mode, providing real-time feedback and control of gas or vapor concentration and flux delivery



Specifications	High Precision Sensor				
Range of Concentration (Binary Mixture Only)	0 - 100%				
Maximum Operating Pressure	8,000 Torr				
Minimum Operating Pressure	500 Torr				
Range of Flow Rates	0 - 3 LPM				
Temperature Range (Sensor)	20 - 60 Deg C				
Temperature Range (Controller)	0 - 40 Deg C				
Pressure Connections	Male VCR: 1/4"				
Leakage to Atmosphere	< 1x10 -9 atm cc/sec He				
VCR Face-to-Face Dimension	124mm (4.88")				
Weight (Sensor)	1.3 Kg (2.866 lbs)				
Weight (Controller)	1-Channel Controller: 1.0 Kg (2.204 lbs) 4-Channel Controller: 2.8 KG (6.172 lbs)				
Sensor Wetted Materials	316L Stainless Steel; Kapton; Inconel				
Complete User Interface Software (Controller)	Monitor Status & Error Codes, Concentration, MFC Flow, Temperature				
Communications Interface Options (Controller)	None; Devicenet; Profibus; RS-232; Modbus/TCP; Modbus/RTU; FabComms; Devicenet Master				
Power Supply Options (Controller)	100 - 240 VAC, 50 - 60 Hz, 30 VA (internal); 24VDC External (3-wire interface provided for user to connect to their own external 24VDC pc 5VDC External (Veeco provides external 5VDC power supply)				

#### Typical Measurements for High-Precision Sensors

Precursor Chemical	Typical Process	Concentration % Qp/Qtotal *	Accuracy % Qp/Qtotal *	Repeatability % Qp/Qtotal *	Matching %
Diborane, B <sub>2</sub> H <sub>6</sub>	CVD	1	0.0824	0.0110	0.066
Germane, GeH <sub>4</sub>	CVD	1	0.0163	0.0022	0.013
Phosphine PH <sub>3</sub>	CVD	1	0.0956	0.0127	0.0764
Bis(cyclopentadienyl)magne- sium, Cp2Mq (@ 50C, 900 torr)	CVD	0.0397	0.0041	0.0005	0.0030

Example precursors in N2 carrier gas, 1,000 Torr,

\* Qp = Precursor Volumetric Flow, Qtotal = Total Volumetric Flow Note: H2 carrier gas is recommended only for pressures above 1,500 Torr

## Very Low Pressure (VLP) Piezocon Gas Concentration Sensor

- Built using Veeco's industry-leading and productionproven Piezocon technology
- Optimized for use in high-volume manufacturing [HVM] applications where operating temperature is less than 150 Deg C and operating pressure is between 30 and 100 Torr
- Ideal for high temperature and very low pressure applications such as ALD
- Operates in monitor mode, providing real-time feedback on vapor concentration

Selection	Guide	PZN - 🗓	] - [00] - [	0 - 000	][,
Sensor Type (S=Standard, L=Low Pi	essure, H=High Prec	ision, V=VLP)			Ť
Seal Flow Rate	ng Material (M=Me	etal, V=Viton*) •	•		
(001=1SL, 002=2SL,	003=3SL, 015=15SL,	050=50SL, 100=1	.00SL) 🖢		
	V	CR Fitting (04=1/	4",02=1/2"*)	•	
Max	Temperature, Deg	C (06=60°C, 10	=100°C, 15=15	0°C*)	
		Customer Spec	ific Identifier (	00=None)	•

#### **Specifications**

Range of Concentration (Binary Mixture Only)	0 - 100%			
Maximum Operating Pressure	100 Torr			
Minimum Operating Pressure	30 Torr			
Range of Flow Rates	0 - 2 LPM			
Temperature Range (Sensor)	130 -150 Deg C			
Temperature Range (Controller)	0 - 40 Deg C			
Pressure Connections	Male VCR: 1/2"			
Leakage to Atmosphere	< 1x10 -9 atm cc/sec He			
Sensor Dimension	VCR Face to Face: 124mm (4.88"), Width: 76.2mm (3.00"), Height: 112mm (4.42")			
Weight (Sensor)	1.6 Kg			
Weight (Controller)	1-Channel Controller: 1.0 Kg (2.204 lbs) 4-Channel Controller: 2.8 Kg (6.172 lbs)			
Sensor Wetted Materials	316L Stainless Steel; Kapton; Viton			
Complete User Interface Software (Controller)	Monitor Status & Error Codes, Concentration, MFC Flow, Temperature			
Communications Interface Options (Controller)	None; Devicenet; Profibus; RS-232; Modbus/TCP; Modbus/RTU; FabComms; Devicenet Master			
Power Supply Options (Controller)	100 - 240 VAC, 50 - 60 Hz, 30 VA (internal); 24VDC External (3-wire interface provided for user to connect to their own external 24VDC power supply)			

#### Typical Measurements for Very Low-Pressure Sensors

Precursor Chemical	Typical Process	Concentration % Qp/Qtotal *	Accuracy % Qp/Qtotal *	Repeatability % Qp/Qtotal *	Matching %
Tungsten Pentachloride, WCl <sub>s</sub>	ALD	2.95	< 0.039	< 0.0078	< 0.031

Example precursors in Ar carrier gas, 30 Torr, 100C

\* Qp = Precursor Volumetric Flow, Qtotal = Total Volumetric Flow

## Piezocon Gas Concentration Sensor and Delivery Control System

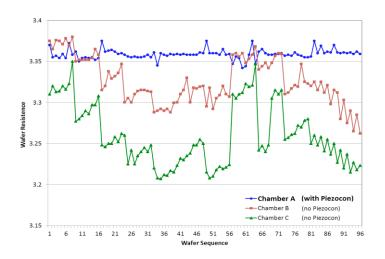
The Piezocon® Gas Concentration Sensor/Delivery Control System has become a standard within the semiconductor equipment industry for accurate monitoring and reproducible delivery control of chemical precursor vapors and of dopant gases to CVD, ALD and MOCVD process tools.


With over 5,000 installations worldwide, the Piezocon system is widely used by silicon, LED and compound semiconductor wafer and device manufacturers due to its unique ability to provide highly accurate and reproducible gas & vapor delivery monitoring. It also ensures improved process control, and can be used with a broad range of gas:gas or vapor:gas mixtures for many diverse applications.

## Improves Process Reproducibility

#### Growth Rate Control with Piezocon Sensor Installed on Chamber A Only

(MFC flow rates for Chambers B and C were manually readjusted after each run, based on measured thickness data)





The Piezocon system lowers the tool's cost-of-operation by extending the use of precursor cylinder, bubbler or sublimater sources. Fewer vessel changes mean higher ROI and more capacity without adding more processing tools.

## Easier Tool-to-Tool Matching

Tool-to-tool matching is facilitated by the Piezocon system's ability to provide relevant quantitative information on the ratio of precursor vapor to carrier gas concentration; and precursor delivery rate [q/min or mole/min] to the process chamber.

## Comprehensive Diagnostic Capabilities

The Piezocon system generates log data files with information such as vapor carrier gas concentration, precursor delivery rate, and MFC set-point, allowing optimization of the delivery system and identification of any malfunction, such as issues with the bubbler temperature or pressure, MFCs, pressure controllers, etc.



Piezocon Heater Jacket and Heater Controller



Piezocon Single Sensor Controller



Piezocon Multi-Sensor Controller

Find out more at www.veeco.com or call 1.888.24.VEECO

Veeco Instruments Inc. 145 Belmont Drive Somerset, NJ 08873 U.S.A. Tel. +1-732-560-5300

